

Master MPS













ONLINE



Towe



Lithium



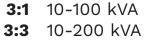
Service



SmartGri ready









HIGHLIGHTS

- EFFICIENCY CONTROL Mode (ECM)
- Robust and reliable
- Galvanic isolation
- High overload capacity
- Hot System Expansion (HSE)

TOTAL PROTECTION

The Master MPS series UPS provides maximum protection and power quality for mission critical loads, including data centers, industrial processes, telecommunications, security and electromedical systems.

Master MPS is an ON LINE double conversion UPS classified as VFI-SS-111 (as set out by the IEC EN 62040-3 standard) with a transformer-based isolated inverter. The Master MPS range includes three-phase input and single-phase output versions from 10 to 100 kVA and three-phase input and output versions from 10 to 200 kVA. All versions are provided with a 6-pulse thyristor-based rectifier, with or without optional harmonic filters. A 12-pulse thyristor-based rectifier is

available on request for the 60 and 80 kVA three-phase output versions with or without optional harmonic filters.

EASY SOURCE

Master MPS makes supplying the UPS from generator sets and MT/BT transformers simpler and more efficient, reducing power loss in the system and coils, correcting the power factor and eliminating current harmonics created by the loads supplied by the UPS.

In addition to this, the progressive rectifier start up (power walk-in) and the option to reduce battery charging currents, allow for a reduction in the input current uptake. This means less demand on the source, which is particularly useful when the source is a generator set.

FLEXIBILITY

Master MPS is suitable for a wide range of applications including IT and the most demanding industrial environments. The UPS is suitable for powering capacitive and inductive loads. With a broad range of accessories and options, complex configurations and system architectures can be achieved to guarantee maximum power availability, as well as providing the option to add new UPS without interruption to existing installation.

BATTERY CARE SYSTEM: MAXIMUM BATTERY CARE


Normally the batteries are kept charged by the rectifier; when mains power fails, the UPS uses this energy source to power the critical load. Proper battery care is therefore critical to ensure the correct UPS operation under emergency conditions. The Riello UPS battery care system consists of a series of functions designed to optimise battery management and achieve the best possible performance and operating life. Master MPS is also compatible with various battery technologies: open vented lead acid, VRLA AGM, Gel, NiCd, Supercaps and Lithium-ion.

SPECIFIC SOLUTIONS

The UPS can be adapted to meet the most specific requirements. Contact our TEC team to discuss any specific solutions and options not listed in this catalogue.

ADVANCED COMMUNICATIONS

- Compatible with RielloConnect platform for remote monitoring;
- Advanced multi-platform communications for all operating systems and network environments: PowerShield³ monitoring and shutdown software included for Windows operating systems 11, 10, 8, Hyper-V, Server 2022, 2019, 2016 and previous versions, Windows Server Virtualization Hyper-V, macOS, Linux, Citrix XenServer and other Unix operating systems;
- Double RS232 serial;
- 2 slots for the installation of optional communications accessories such as network adapters, potential free contacts, etc.;
- R.E.P.O. Remote Emergency Power Off for switching off the UPS via a remote emergency button;
- Input for the connection of the auxiliary contact of an external manual bypass;
- Input for synchronisation from an external source;
- · Remote graphic display panel.



Detail of connection area.

MAXIMUM RELIABILITY AND AVAILABILITY

- Installation of up to 8 units in redundant or power parallel configuration;
- Hot System Expansion (HSE): allows the addition of a further UPS into an existing system without the need to switch off the existing UPS or switch to bypass.
 This guarantees maximum load protection, even during maintenance and system expansion;
- Maximum levels of availability, even in the event of an interruption to the parallel bus cable: the system is "FAULT TOLERANT".

It is not affected by connection cable faults and continues powering the load without disruption, signalling an alarm condition:

• EFFICIENCY CONTROL Mode (ECM): It optimises the operating efficiency of parallel systems, according to the power required by the load. N+1 redundancy is guaranteed, with every UPS working in parallel at the best load level possible to achieve higher overall efficiency.

OPTIONS

• UPS Group Synchroniser (UGS)

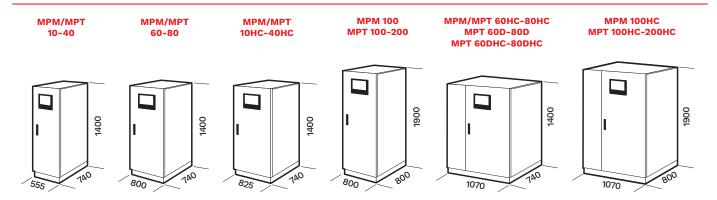
Allows two non-parallel UPS systems to remain synchronised even during mains power failure. The UGS also allows the synchronization with any independent power source, generator set and third party UPS.

• Parallel Systems Joiner (PSJ)

Allows two groups of UPS to be connected in parallel whilst operating, in the event of maintenance (with no interruption to the output), using a power coupling switch. Should one of the UPS in one of the parallel groups fail, it is automatically excluded.

The PSJ connects the remaining UPS, to the other parallel group via an external bypass, in order to continue to guarantee load redundancy.

DIMENSIONS

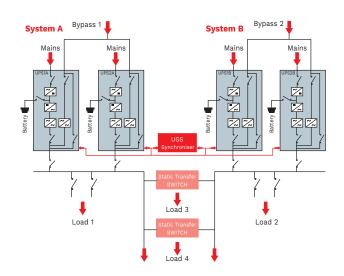


D= Twelve-pulse rectifier version HC= Version with 5th or 11th harmonic filter.

DUAL BUS CONFIGURATION

Solution to ensure redundancy through synchronization of two power buses and improving STS operation.

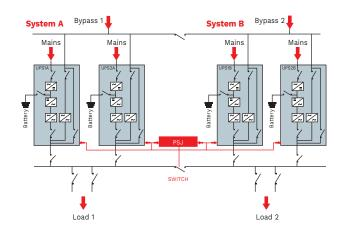
+ Downstream fault discrimination



DYNAMIC BUS CONFIGURATION

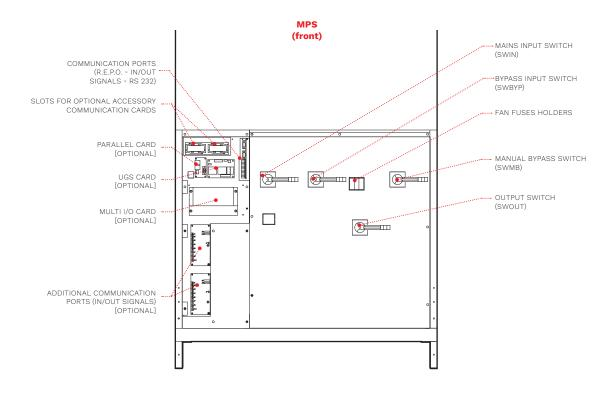
Solution to ensure redundancy of the power supply even during maintenance.

+ High availability and redundancy





MPT 200 with open doors.



OPTIONS

SOFTWARE	
PowerShield ³	
PowerNetGuard	
ACCESSORIES	
NETMAN 208	
MULTICOM 302	
MULTICOM 352	
MULTICOM 411	
MULTICOM 421	

PRODUCT ACCESSORIES
MBB 400 A 4P
MBB 125 A 4P
MBB 100 A 2P
MULTIPANEL

MULTI I/O

PRODUCT ACCESSORIES
Battery temperature sensor
5 th or 11 th harmonic filter (HC)
Bypass isolation transformer

Hot connection device (PSJ)
Cold Start
Parallel Kit
Battery temperature sensor
Top Cable Entry cabinet
IP rating IP21, IP31/IP42 on request
ENERGYMANAGER
Power Absorber (PWA)

Synchronisation device (UGS)

BATTERY CABINET

MODELS	BTC 1400 384V BB B1 2F BTC 1400 384V AB B1 2F	BTC 1400 384V BB B2 5F BTC 1400 384V BB B3 5F BTC 1400 384V BB B4 5F BTC 1400 384V AB B4 5F	BTC 1900 396V BB L6 3T BTC 1900 396V BB L7 3T BTC 1900 396V BB L8 3T BTC 1900 396V BB L9 3T BTC 1900 396V AB L9 3T
UPS MODELS	MPT 10-60 / MPM 10-60	MPT 10-80 / MPM 10-80	MPT 100-200 / MPM 100
Dimensions [mm]	00pt	00H	0001

CABINETS WITH TOP ACCESS FOR CABLES SINGLE-PHASE ISOLATION TRANSFORMERS

MODELS	MPT TCE 100-200	MODELS	TBX ISO 10 M TBX ISO 80 M	TBX ISO 100 M
UPS MODELS	MPT 100-200 / MPM 100	UPS MODELS	MPM 10-80	MPM 100
Dimensions [mm]	0061	Dimensions [mm]	640 740	OOG!

THREE-PHASE ISOLATION TRANSFORMERS

MODELS	TBX ISO 10 T Dyn11 TBX ISO 80 T Dyn11	TBX ISO 100 T Dzn0 TBX ISO 160 T Dzn0	TBX ISO 200 T Dzn0		
UPS MODELS	MPT 10-80 / MPM 10-80	MPT 100-160 / MPM 100	MPT 200		
Dimensions [mm]	00h	0061	0061		

MODELS	MPM 10 BAT	MPM 15 BAT	MPM 20 BAT	MPM 30	MPM 40	MPM 60	MPM 80	MPM 100			
INPUT											
Rated voltage [V]		380 / 400 / 415 three-phase									
Voltage tolerance [V]		400 +20% -25% @ full load¹									
Frequency [Hz]	45 - 65										
Soft start		0 - 100% in 120 s (selectable)									
BYPASS							-				
Rated voltage [V]			220	0 / 230 / 240	single-phase	+ N					
Rated frequency [Hz]					selectable)						
Permitted frequency tolerance			±29	6 (selectable	from ±1% to ±	5%)					
Standard equipment provided			Backfee	d protection;	separable byp	pass line					
ОИТРИТ			1		1						
Nominal power [kVA]	10	15	20	30	40	60	80	100			
Active power [kW]	9	13.5	18	27	36	54	72	90			
Number of phases				1 +	+ N						
Rated voltage [V]			220¹ / 230) / 240 single	-phase + N (se	electable)					
Static stability					- ' 1%						
Dynamic stability			EN 62040-	3 class perfo	mance 1 non-	-linear load					
Voltage distortion		EN 62040-3 class performance 1 non-linear load <1% with linear load / <3% with non-linear load									
Crest factor [lpeack/lrms]				3	l:1						
Frequency stability on battery			·	0.0)5%						
Frequency [Hz]				50 or 60 (selectable)						
Overload			110% for 60		or 10 min; 1509	 % for 1 min					
BATTERIES											
Type			VRLA	AGM/GEL/NiC	:d/Li-ion/Supe	erCaps					
Recharging method					clic recharge (
Battery arrangement (parallel systems)					/Common	· · · · · · · · · · · · · · · · · · ·					
OVERALL SPECIFICATIONS			1								
Weight without batteries [kg]	200	220	230	255	302	416	616	665			
Dimensions (WxDxH) [mm]			555x740x1400			800x74	40x1400	800x800 x1900			
Remote signals			1x opto ir	sulated Input	t and 3x relays	S Outputs		,			
Auxiliary signals		R	.E.P.O Extern	al manual by	pass - Externa	al output swit	ich				
Communications	UI	PS status LED	os - Graphic di	splay - 2 slot	s for commur	nications inter	rface - 2x RS2	32			
Ambient temperature for the UPS				0 °C -	+40 °C						
Recommended temperature for battery life				+20 °C	- +25 °C						
Range of relative humidity	5-95% non-condensing										
Colour				RAL	7016						
Noise level at 1 m [dBA ±2] ECO Mode	60 62 65										
IP rating				IP	20						
ECO Mode efficiency	up to 98%										
Standards	European directives: LV 2014/35/EU low voltage Directive EMC 2014/30/EU electromagnetic compatibility Directive Standards: Safety IEC EN 62040-1; EMC IEC EN 62040-2; RoHS compliant Classification in accordance with IEC 62040-3 (Voltage frequency Independent) VFI - SS - 111										
Moving the UPS						.,aopo	Pallet jack				

¹ For wider tolerance conditions apply.

BAT Also available with internal batteries.

MODELS	MPT 10 BAT	MPT 15 BAT	MPT 20 BAT	MPT 30	MPT 40	MPT 60	MPT 80	
INPUT		l.			J		,	
Rated voltage [V]			380 / 4	400 / 415 three-	-phase			
Voltage tolerance [V]		400 +20% -25% @ full load¹						
Frequency [Hz]				45 - 65				
Soft start			0 - 100	% in 120 s (sele	ctable)			
BYPASS								
Rated voltage [V]		380 / 400 / 415 three-phase + N						
Rated frequency [Hz]	-	50 or 60 (selectable)						
Permitted frequency tolerance			±2% (sele	ctable from ±19	% to ±5%)			
Standard equipment provided			Backfeed prot	ection; separab	ole bypass line			
DUTPUT								
Nominal power [kVA]	10	15	20	30	40	60	80	
Active power [kW]	9	13.5	18	27	36	54	72	
lumber of phases				3 + N				
Rated voltage [V]			380¹ / 400 / 41	5 three-phase +	N (selectable)			
Static stability				±1%				
ynamic stability		E	EN 62040-3 clas	s performance	1 non-linear loa	d		
oltage distortion			<1% with linear l	oad / <3% with	non-linear load	1		
Crest factor [lpeack/lrms]				3:1				
requency stability on pattery				0.05%				
requency [Hz]			50	or 60 (selectab	ole)			
Overload			110% for 60 min;	125% for 10 min	n; 150% for 1 mir	ו		
BATTERIES								
Гуре			VRLA AGM/0	GEL/NiCd/Li-ion	/SuperCaps			
Recharging method			One level, Two le	evel, Cyclic rech	arge (selectable	e)		
Battery arrangement parallel systems)			Se	eparate/Commo	on 			
OVERALL SPECIFICATIONS								
Veight without batteries [kg]	228	241	256	315	335	460	520	
Dimensions (WxDxH) [mm]			555x740x1400			800x74	10x1400	
Remote signals			1x opto insulate	ed Input and 3x	relays Outputs			
uxiliary signals		R.E.P.	O External ma	nual bypass - E	xternal output s	switch		
Communications	UPS	status LEDs -	Graphic display	- 2 slots for co	mmunications ir	nterface - 2x RS	5232	
Ambient temperature for the UPS				0 °C - +40 °C				
Recommended temperature for battery life	+20 °C - +25 °C							
Range of relative humidity	5-95% non-condensing							
Colour				RAL 7016				
Noise level at 1 m [dBA ±2] ECO Mode	60 62							
P rating				IP20				
ECO Mode efficiency	up to 98%							
Standards	European directives: LV 2014/35/EU low voltage Directive EMC 2014/30/EU electromagnetic compatibility Directive Standards: Safety IEC EN 62040-1; EMC IEC EN 62040-2; RoHS compliant Classification in accordance with IEC 62040-3 (Voltage frequency Independent) VFI - SS - 111							
Moving the UPS	2.000111			Pallet jack		1		

¹ For wider tolerance conditions apply.

BAT Also available with internal batteries.

MODELS	MPT 100	MPT 120	MPT 160	MPT 200				
INPUT		,						
Rated voltage [V]		380 / 400 / 4	15 three-phase					
Voltage tolerance [V]		400 +20% -2	5% @ full load¹					
Frequency [Hz]		45	- 65					
Soft start		0 - 100% in 12	20 s (selectable)					
BYPASS								
Rated voltage [V]	380 / 400 / 415 three-phase + N							
Rated frequency [Hz]		50 or 60	(selectable)					
Permitted frequency tolerance		±2% (selectable	from ±1% to ±5%)					
Standard equipment orovided		Backfeed protection	; separable bypass line					
OUTPUT								
Nominal power [kVA]	100	120	160	200				
Active power [kW]	90	108	144	180				
Number of phases		1	+ N	100				
Rated voltage [V]			e-phase + N (selectable)					
Static stability			±1%					
Dynamic stability								
/oltage distortion	EN 62040-3 class performance 1 non-linear load <1% with linear load / <3% with non-linear load							
Crest factor [lpeack/lrms]			3:1					
requency stability on pattery			05%					
Frequency [Hz]		50 or 60	(selectable)					
Overload			for 10 min; 150% for 1 min					
BATTERIES								
ype		VRLA AGM/GFL/Nic	 Cd/Li-ion/SuperCaps					
Recharging method			/clic recharge (selectable)					
Battery arrangement (parallel systems)		-	e/Common					
OVERALL SPECIFICATIONS								
	620	640	700	800				
Dimensions (WxDxH) [mm]		800x8	00x1900					
Remote signals		1x opto insulated Inpu	it and 3x relays Outputs					
uuxiliary signals		R.E.P.O External manual by	/pass - External output swite	 ch				
Communications	R.E.P.O External manual bypass - External output switch UPS status LEDs - Graphic display - 2 slots for communications interface - 2x RS232							
Ambient temperature for the UPS	0 °C - +40 °C							
Recommended temperature for battery life	+20 °C - +25 °C							
Range of relative humidity	5-95% non-condensing							
Colour	RAL 7016							
Noise level at 1 m [dBA ±2] ECO Mode	65 68							
P rating	IP20							
ECO Mode efficiency	up to 98%							
Standards	European directives: LV 2014/35/EU low voltage Directive EMC 2014/30/EU electromagnetic compatibility Directive Standards: Safety IEC EN 62040-1; EMC IEC EN 62040-2; RoHS compliant Classification in accordance with IEC 62040-3 (Voltage frequency Independent) VFI - SS - 111							
Moving the UPS			et jack					

¹ For wider tolerance conditions apply.







